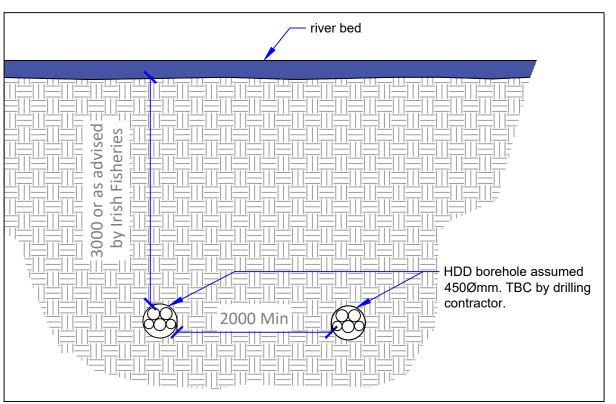
Standard Cable trench in trefoil form



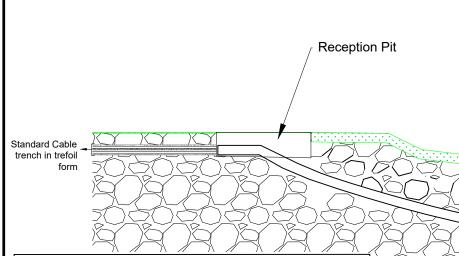
Image 1: Typical Directional Drilling Rig



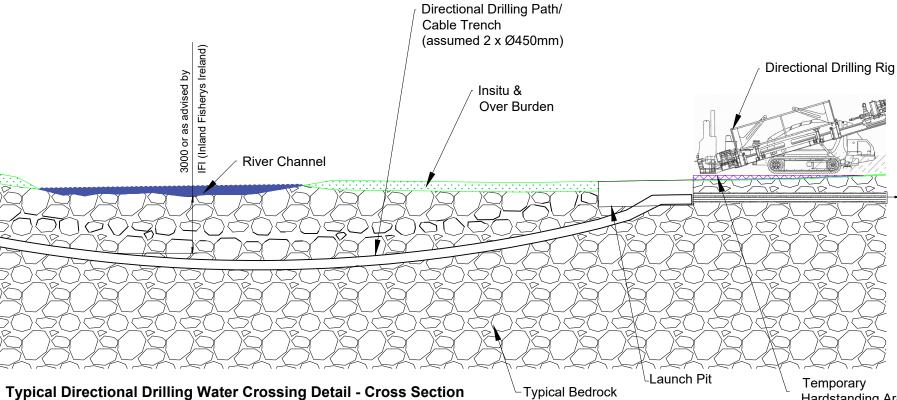
**Typical Directional Drilling Water Crossing Detail-Longitudinal Section** SCALE - 1:50



Image 2: Typical Drilling Rig and Launch Pit



- Each HDD is subject to detailed design by specialist drilling contractor.
- The design is subject to EirGrid design approval.
- This drawing is to be read in conjunction with all other relevant documentation.
- Dimensions are in millimeters, unless noted
- Drawings are not to be scaled use figured dimensions only.



CLIENT



PROJECT

SCALE - 1:200

**Castlebanny Wind Farm** 110kV Grid Connection

PROJECT NUMBER 05-699

SHEET NUMBER 05699-DR-106 SHEET TITLE

Typical Horizontanal Directional **Drilling Crossing Detail** 

DRAWING STATUS For Planning

ISSUE/REVISION		
P02	02.12.20	Issued for Planning
P01	27.10.20	Issued for Information
P00	03.09.20	Issued for Information
I/R	DATE	DESCRIPTION

Hardstanding Area

**Head Office** Beenreigh, Abbeydorney, Tralee, Co. Kerry Ireland Tel: 00353 66 7135710